Deck Plan • CARNIVAL LUMINOSA

ACCOMMODATIONS SYMBOL LEGEND

- ★ Twin Beds do not convert to a King Bed
- ▶ King Bed does not convert to Twin Beds
- ★ 2 Twin Beds (convert to King) and Single Sofa Bed
- 2 Twin Beds (convert to King) and 1 Upper Pullman
- 2 Twin Beds (do not convert to King) and 1 Upper Pullman
- King Bed (does not convert to Twin Beds) and Single Sofa Bed King Bed (does not convert to Twin Beds) and 1 Upper Pullman







2 Twin Beds (convert to King) and 2 Upper Pullmans

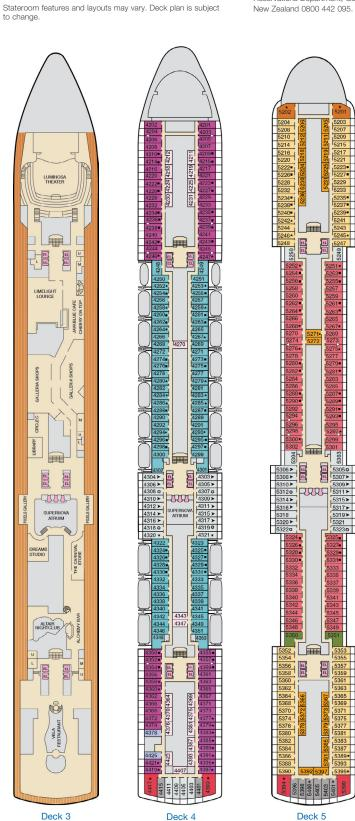
U Unisex Wheelchair Accessible Restroom


All accommodations are non-smoking.

to change.

2 Twin Beds (convert to King), Single Sofa Bed and 1 Upper Pullman

Interconnecting staterooms (ideal for families and groups of friends)





Accessible staterooms are available for guests with disabilities.

For details, please contact: For US guests: Call Guest Access

https://www.carnival.com/about-carnival/special-needs.aspx

Reservations Department, Guest Services; Australia 13 31 94;

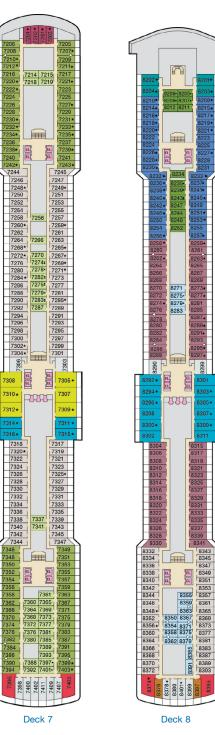
For Australia and New Zealand guests: Call the Carnival

Services at 1-800-438-6744 ext. 70025, or visit



CATEGORIES







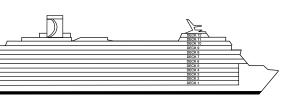
MEN'S LOOKER ROOM LADIES LOCKER ROOM

CAIMENT

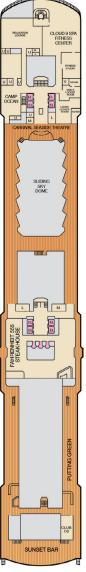


Deck 1

Deck 9



Gross Tonnage: 92,720 Length: 964 feet Beam: 106 feet Cruising Speed: 22 Knots Guest Capacity: 2,260 (Double Occupancy) Total Staff: 926 Registry: The Bahamas



Deck 10

Deck 11



Deck 12



Deck

Plan

CARNIVAL LUMINOSA

ACCOMMODATIONS SYMBOL LEGEND

- ★ Twin Beds do not convert to a King Bed
- King Bed does not convert to Twin Beds
- ★ 2 Twin Beds (convert to King) and Single Sofa Bed
- 2 Twin Beds (convert to King) and 1 Upper Pullman
- 2 Twin Beds (do not convert to King) and 1 Upper Pullman S King Bed (does not convert to Twin Beds) and Single Sofa Bed
- King Bed (does not convert to Twin Beds) and 1 Upper Pullman





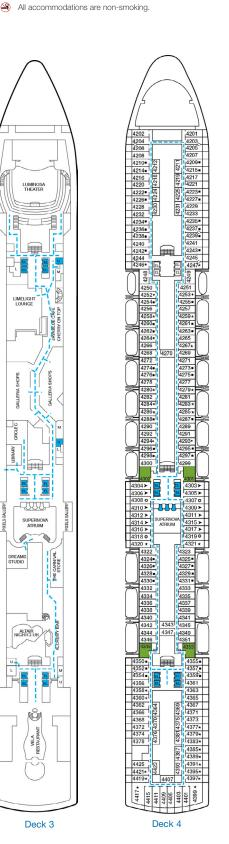


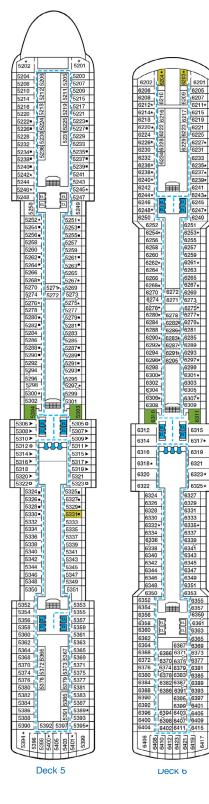
2 Twin Beds (convert to King) and 2 Upper Pullmans

U Unisex Wheelchair Accessible Restroom

■ 2 Twin Beds (convert to King), Single Sofa Bed and 1 Upper Pullman

Connecting staterooms (*ideal for families and groups of friends*)





--- Accessible Routes including Ramps

Fully Accessible Staterooms (FAC)

Ambulatory Accessible Staterooms (AAC)

Restrooms, Elevators, Lifts and other Accessible Areas

Fully Accessible Staterooms – Single Side Approach (FAC-SSA)

Stateroom features and layouts may vary. Deck plans subject to change.

6205 6207 6211

6215 6219

6233 6235* 6237*

6239* 6241

6315 6317

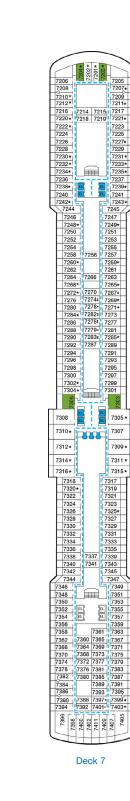
6321

6323*

6325*

6406 6410 6412 6412 6412 6423 6421 6421

DECK 6



DECK PLANS

For specific ship accessibility features, please contact: For US quests: Call Guest Access Services at 1-800-438-6744 ext. 70025. or visit https://www.carnival.com/about-carnival/special-needs.aspx For Australia and New Zealand guests: Call the Carnival Reservations Department, Guest Services: Australia 13 31 94; New Zealand 0800 442 095.

M

8230 * 8234 8232 * 8234 8236 * 8235 * 8237

8238* 8239* 8241* 8240* 8243* 8245*

8240* 8243* 8245* 8242* 8247 8249 8246* 8244 8251* 8250 8248 8253* 8254 8255

 8260
 8261

 8262 *
 8261

 8264
 8265

 8266
 8267

 8268
 8267

 8270
 8271

 8272
 8275*

 8275*
 8277*

8296*

8257* 8259* 8261

8287*

8289* 8291* 8293

8295* 8297*

8301

500

8303+

8307*

8309*

8311

8315

E 8349

8355 8355 8357

8359 8361 8363 8365 8350 8367 8369

8354 8371 8373 8358 8375 8377

 8360
 8358
 8375
 8377

 8364
 8362
 8379
 8381

 8366
 836
 836
 8383

 8366
 836
 836
 8383

 8366
 836
 8387
 8383

 8370
 8387
 8386
 8383

8374* 8376 8378* 8378* 8399 8397

Deck 8

820

8202*

8230+

8256* 8258* 8260

8290

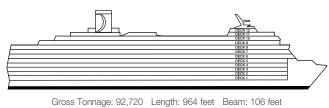
8292 *


8294 *

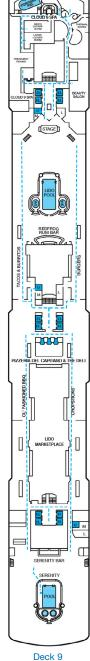
8298

8300×

8302







Cruising Speed: 22 Knots Guest Capacity: 2,260 (Double Occupancy) Total Staff: 926 Registry: The Bahamas

